

Major Road:GORDON HEAD RDMinor Road:MIDGARD AVEMunicipality:District of Saanich

File Name: Gordon Head Rd and Midgard Ave - October 2023.xlsx

Location #: TIN000145 **Count ID:** 2023064

Date: October 17, 2023

Day-of-week: Tuesday

Intersection Type: 3-leg Signalized: No

Weather: Cloudy, rain in afternoon, 11°

Vehicle Classification: Car, Trucks, Pedestrian, Bikes

Time of Day	Start	End	Duration
AM	07:30	09:30	02:00
MD	ı	-	ı
PM	14:00	18:00	04:00
Total	07:30	18:00	06:00

Notes

Comments

Tue Oct 17, 2023

Full Length (7:30 AM-9:30 AM, 2 PM-6 PM)

All Classes (Motorcycles, Lights, Single-Unit Trucks, Articulated Trucks, Buses, Pedestrians, Bicycles on Road,

Bicycles on Crosswalk) All Movements

ID: 1123744, Location: 48.4635, -123.320799, Site Code:

TIN000145



McElhanney

Provided by: McElhanney Kamloops 710 Laval Crescent, Kamloops, BC, V2C5P3, CA

Leg	Midgar						Multi-l		hway				Gordon		Rd				Gordon		Rd				
Direction	Eastbou		D	TI	Ann	Dod*	Westbo		D II	A nn	Do	\rightarrow	Northbo	Т	D	TT	Ann	Dod*	Southbo		D	TT /	Ann I	Ped*	Int
Time 2023-10-17 7:30AM	L 2	T		U 0	App	Ped*	0 0	T	R U 0 0		Pe	\rightarrow	L	38	R	U 0	App 42	Ped*	L 0	76	R 5	0	App I 81	7	_
7:45AM	_	4	5 6		20	3	0	<u>4</u> 5	1 0	<u>4</u>		0	2	51	0	0	53	0	0	117			122	11	13 20
Hourly Total	_	8	11	0	31	6	_	9	1 0	10		0	6	89	0	0	95	0	0	193	10		203	18	33
8:00AM		6	6	0	18	1	0	0	1 0	10		0	7	79	0	0	86	2	0	144			203 148	33	25
8:15AM		29	10		50	7	0	1	1 0	2		0	3	124	0	0	127	13	3	113	6		122	23	30
8:30AM	_	6	9		18	11	0	0	6 0	6		0	2	81	0	0	83	2	1	110			138	32	24
8:45AM	_	10	8		21	9	0	0	0 0	0		1	0	86	0	0	86	3	4	141			164	39	27
Hourly Total		51	33		107	28	0	1	8 0	9		1	12	370	0	0	382	20	8	508			572	127	107
9:00AM	_	19	13	0	39	4	0	1	0 0	1		0	1	53	0	0	54	5	1	90		0	96	32	19
9:15AM	+	32	10	0	48	2	0	2	0 0	2		0	3	58	1	0	62	8	6	73		0	87	40	19
Hourly Total		51	23		87	6		3	0 0	3		0	4	111	1	0	116	13	7	163			183	72	38
2:00PM	_	31	7		14	0	0	5	0 0	5		0	3	74	0	0	77	2	0	57		0	61	14	15
2:15PM	_	3	4		12	2	0	15	0 0	15		0		119	0	0	126	2	0	94	13		107	25	26
2:30PM	+ -	0	3		13	10	0	9	0 0	9		0	8	116	0	0	124	7	0	89			100	37	24
2:45PM		2	11		20	5		5	1 0	6		0	4	102	0	0	106	3	1	127			148	12	28
	_	8	25	0	59	17	0	34	1 0	35		0	22	411	0	0	433	14	1	367	48		416	88	94
Hourly Total 3:00PM	_	0	5		12	2	0	0	0 0	0		0	3	127	0	0	130	14	0	107			119	19	26
3:15PM	+	0	7		8	11	0	10	0 0	10		0	3	140	0	0	143	3	1	99	10		110	11	27
3:30PM		1	10	0	14	11	0	8	1 0	9		0	12	140	0	0	157	3	0	81		0	91	19	27
	+	0	3		8	1	0	5	0 0	<u>9</u>		0	3	130	0	0	133	1	0	80		0	89	15	23
3:45PM	_			0	42	15	0	23		24		0	21	542	0	0	563	8	1	367			409	64	103
Hourly Total	_	2	25 8		14	15	0	7	1 0	8		1	6	123	0	0		2	1	100				29	26
4:00PM	+											\rightarrow	7				129						109	-	27
4:15PM 4:30PM	_	3	- 6 7		16 17	3	0	15 15	0 0	15 15		0	12	123	0	0	130 164	4	0	109		0	115 91	23 30	28
4:30PM	_	1	8		15	2	0	17	0 0	17		0	10	152 134	0	0	144	1	0	104			110	29	28
Hourly Total		8	29	0	62	9		54	1 0	55		1	35	532	0	0	567	11	1	396			425	111	110
5:00PM	_	2	5		17	7	0	13	1 0	14		0	6	123	0	0	129	0	0	92	10		102	26	26
5:15PM	_	5	6		16	7	0	7	0 0	7		0	7	108	0	0	115	4	0	109			119	16	25
5:30PM	_	2	6		15	0	_	6	0 0	7		0	8	114	0	0	122	4	0	66		0	73	12	21
5:45PM	_	3	12		25	8		8	0 0	8		0	6	98	1	0	105	3	0	84		0	88	29	22
Hourly Total	-	12	29	0	73	22	1	34	1 0	36		0	27	443	1	0	471	11	0	351			382	83	96
Total	_	139	175	0	461	103	1	158	13 0	172		2	127	2498			2627	77	18	2345			590	563	585
% Approach	_	30.2%			7.00/		_	91.9%	7.6% 0%	2.00/		-		95.1%			4.00/	-	0.7% 9		8.8% 0		-	-	
% Total		2.4%	3.0%		7.9%	-	0%	2.7%	0.2% 0%			-	2.2% 4				4.9%	-	0.3%		3.9% 0			-	
Motorcycles		0	0	0	1 0.20/		0	0	0 0	0		-	0	2	0	0	2	-	1	3	0	0	4	-	
% Motorcycles	+	0%	0%		0.2%		0%	0%	0% 0%	0%		-		0.1%	0% (0.1%	-	5.6%	0.1%	0% 0		2%	-	0.19
Lights	141	0	162	0	303		0	1	0 0	1 0.000		-	122	2441	0	0	2563 7.6%	-	0 00/ (2289	217 95.6% 0		506	-	537
% Lights			92.6%				0%	0.6%	0% 0%			-	96.1% 9					-						-	91.89
Single-Unit Trucks	_	0	0		0		0	0	0 0			-	0.00/	18	0	0	19	-	0	12		0	14	-	3
% Single-Unit Trucks	+	0%	0%		0%		0%	0%	0% 0%	0%		-1		0.7%			0.7%	-			0.9% 0			-	0.69
Articulated Trucks		0		0	0		0	0	0 0	0		-	0	0.194	0	0	0.1%	-	0	1	0		1	-	0.10
% Articulated Trucks	_	0%	0%		0%		0%	0%	0% 0% 3 0	0% 12		-		0.1%			0.1%	-	0%	0% 7	0% 0		0%	-	0.19
Buses 9/ Process	+	0		0	0.20/		0	9	3 0 23.1% 0%			-	0.00/	0.69/		0	15 0.6%	-	11 10/		0 00/ 0		9	-	3
% Buses Bicycles on Road	+	120	0.6%		0.2%	-	0%					-		0.6%				-	11.1%	0.3%	0% 0			-	0.69
% Bicycles on Road		139 100%		0	156		100%	148	10 0 76.9% 0%			-	2.4%	0.00/		0	25	-	15	33	3.5% 0		56 20/	-	_
,	+					01		53./%				-												- EE4	6.89
Pedestrians	_	-	-		-	91	-					2	-	-			-	57	-			-		554	
% Pedestrians	_					88.3%	-				100	\rightarrow				-		74.0%				-		9	<u> </u>
D:l 0 "		-	_	-	-	12	-	-		-		0	-	-	-	-	-	20	_	-	-	-	-	ч	1
Bicycles on Crosswalk % Bicycles on Crosswalk	_			_		11.7%	-	_)%				_		26.0%	_	_	_			.6%	

^{*}Pedestrians and Bicycles on Crosswalk. L: Left, R: Right, T: Thru, U: U-Turn

Tue Oct 17, 2023

Full Length (7:30 AM-9:30 AM, 2 PM-6 PM) All Classes (Motorcycles, Lights, Single-Unit Trucks, Articulated Trucks, Buses, Pedestrians, Bicycles on Road, Bicycles on Crosswalk) All Movements

ID: 1123744, Location: 48.4635, -123.320799, Site

Code: TIN000145

[W] Midgard Ave

Out: 512

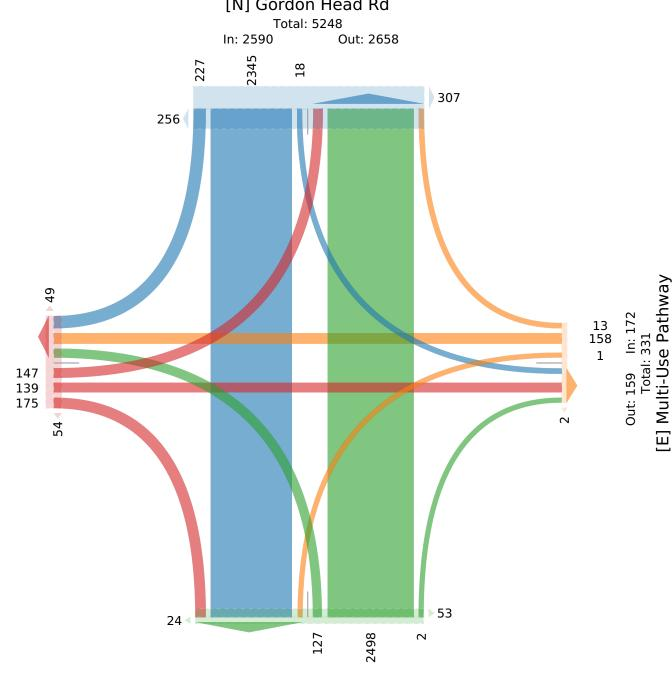
Total: 973 In: 461 Out:



McElhanney

Provided by: McElhanney Kamloops 710 Laval Crescent, Kamloops, BC, V2C5P3, CA

[N] Gordon Head Rd



In: 2627 Out: 2521 Total: 5148 [S] Gordon Head Rd

Tue Oct 17, 2023 AM Peak (8 AM - 9 AM) All Classes (Motorcycles, Lights, Single-Unit Trucks, Articulated Trucks, Buses, Pedestrians, Bicycles on Road, Bicycles on Crosswalk)

All Movements

ID: 1123744, Location: 48.4635, -123.320799, Site Code:

TIN000145



McElhanney

Provided by: McElhanney Kamloops 710 Laval Crescent, Kamloops, BC, V2C5P3, CA

Leg	Midgar	d Ave					Mul	ti-Use	Pathway	7			Gordo	n Head	Rd				Gordon	Head 1	Rd				
Direction	Eastbou	ınd					Wes	tbound					Northl	oound					Southbo	ound					
Time	L	T	R	U	App	Ped*	L	Т	R	U	App	Ped*	L	T	R	U	App	Ped*	L	T	R	U	App	Ped*	Int
2023-10-17 8:00AM	6	6	6	0	18	1	0	0	1	0	1	0	7	79	0	0	86	2	0	144	4	0	148	33	253
8:15AM	11	29	10	0	50	7	0	1	1	0	2	0	3	124	0	0	127	13	3	113	6	0	122	23	301
8:30AM	3	6	9	0	18	11	0	0	6	0	6	0	2	81	0	0	83	2	1	110	27	0	138	32	245
8:45AM	3	10	8	0	21	9	0	0	0	0	0	1	0	86	0	0	86	3	4	141	19	0	164	39	271
Total	23	51	33	0	107	28	0	1	8	0	9	1	12	370	0	0	382	20	8	508	56	0	572	127	1070
% Approach	21.5%	47.7%	30.8%	0%	-	-	0%	11.1%	88.9% (0%	-	-	3.1%	96.9%	0% (0%	-	-	1.4%	88.8%	9.8%	0%	-	-	-
% Total	2.1%	4.8%	3.1%	0% 1	0.0%	-	0%	0.1%	0.7%	0%	0.8%	-	1.1%	34.6%	0% (0% 3	35.7%	-	0.7%	47.5%	5.2%	0% 5	3.5%	-	-
PHF	0.523	-	0.813	- (0.721	-	-	0.250	0.500	-	0.375	-	0.429	0.744	-	-	0.750	-	0.250	0.874	0.510	-	0.880	-	0.933
Motorcycles	0	0	0	0	0	-	0	0	0	0	0	-	0	0	0	0	0	-	1	0	0	0	1	-	1
% Motorcycles	0%	0%	0%	0%	0%	-	0%	0%	0% (0%	0%	-	0%	0%	0% (0%	0%	-	12.5%	0%	0%	0%	0.2%	-	0.1%
Lights	23	0	26	0	49	-	0	0	0	0	0	-	12	360	0	0	372	-	0	491	53	0	544	-	965
% Lights	100%	0% '	78.8%	0% 4	5.8%	-	0%	0%	0% (0%	0%	-	100%	97.3%	0% (0% 9	97.4%	-	0% 9	96.7%	94.6%)% 9	95.1%	-	90.2%
Single-Unit Trucks	0	0	0	0	0	-	0	0	0	0	0	-	0	1	0	0	1	-	0	1	0	0	1	-	2
% Single-Unit Trucks	0%	0%	0%	0%	0%	-	0%	0%	0% (0%	0%	-	0%	0.3%	0% (0%	0.3%	-	0%	0.2%	0%	0%	0.2%	-	0.2%
Articulated Trucks	0	0	0	0	0	-	0	0	0	0	0	-	0	3	0	0	3	-	0	0	0	0	0	-	3
% Articulated Trucks	0%	0%	0%	0%	0%	-	0%	0%	0% (0%	0%	-	0%	0.8%	0% (0%	0.8%	-	0%	0%	0%	0%	0%	-	0.3%
Buses	0	0	0	0	0	-	0	1	2	0	3	-	0	5	0	0	5	-	2	1	0	0	3	-	11
% Buses	0%	0%	0%	0%	0%	-	0%	100%	25.0% (0%:	33.3%	-	0%	1.4%	0% (0%	1.3%	-	25.0%	0.2%	0%	0%	0.5%	-	1.0%
Bicycles on Road	0	51	7	0	58	-	0	0	6	0	6	-	0	1	0	0	1	-	5	15	3	0	23	-	88
% Bicycles on Road	0%	100%	21.2%	0% 5	4.2%	-	0%	0%	75.0% (0% (66.7%		0%	0.3%	0% (0%	0.3%	-	62.5%	3.0%	5.4%	0%	4.0%	-	8.2%
Pedestrians	-	-	-	-	-	20	-	-	-	-	-	1	-	-	-	-	-	6	-	-	-	-	-	126	
% Pedestrians	-	-	-	-	-	71.4%	-	-	-	-	- 3	100%	-	-	-	-	- :	30.0%	-	-	-	-	- 9	99.2%	-
Bicycles on Crosswalk	-	-	-	-		8	-		-	-	-	0	-	-	-	-		14	-	-	-	-	-	1	
% Bicycles on Crosswalk	-	-	-	-	- 1	28.6%	-	-	-	-	-	0%	-	-	-	-	- '	70.0%	-	-	-	-	-	0.8%	-

^{*}Pedestrians and Bicycles on Crosswalk. L: Left, R: Right, T: Thru, U: U-Turn

Tue Oct 17, 2023 AM Peak (8 AM - 9 AM)

All Classes (Motorcycles, Lights, Single-Unit Trucks, Articulated Trucks, Buses, Pedestrians, Bicycles on Road, Bicycles on Crosswalk)

All Movements

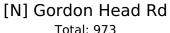
ID: 1123744, Location: 48.4635, -123.320799, Site

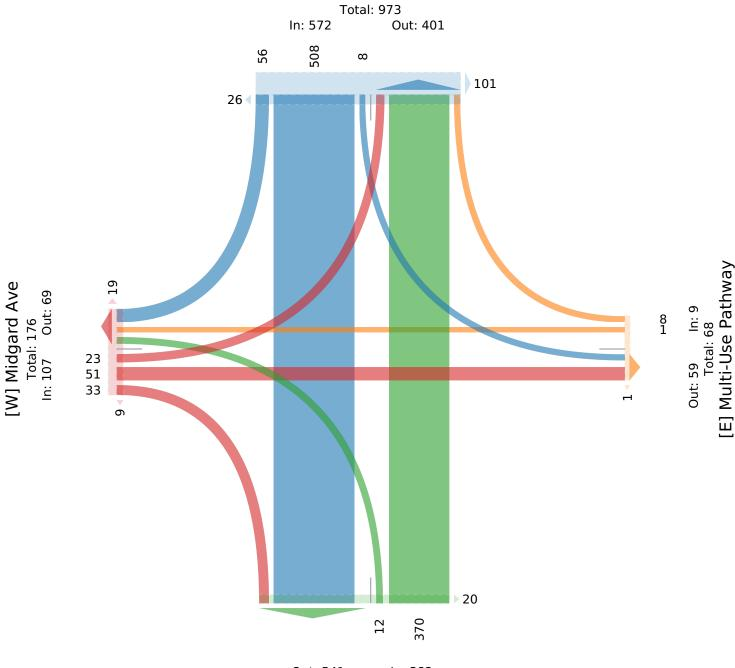
Code: TIN000145



McElhanney

Provided by: McElhanney Kamloops 710 Laval Crescent, Kamloops, BC, V2C5P3, CA





Out: 541 In: 382 Total: 923

[S] Gordon Head Rd

Tue Oct 17, 2023

PM Peak (2:45 PM - 3:45 PM) - Overall Peak Hour All Classes (Motorcycles, Lights, Single-Unit Trucks, Articulated Trucks, Buses, Pedestrians, Bicycles on Road, Bicycles on Crosswalk)

All Movements

ID: 1123744, Location: 48.4635, -123.320799, Site

Code: TIN000145



McElhanney

Provided by: McElhanney Kamloops 710 Laval Crescent, Kamloops, BC, V2C5P3, CA

Leg	Midgar	d Ave					Mul	ti-Use I	Pathwa	y			Gordon	Head I	Rd				Gordo	n Head	Rd				
Direction	Eastbou	ınd					Wes	tbound					Northbo	ound					Southb	ound					
Time	L	T	R	U	App	Ped*	L	T	R	U	App P	ed*	L	T	R	U	Арр	Ped*	L	T	R	U	Арр	Ped*	Int
2023-10-17 2:45PM	7	2	11	0	20	5	0	5	1	0	6	0	4	102	0	0	106	3	1	127	20	0	148	12	280
3:00PM	7	0	5	0	12	2	0	0	0	0	0	0	3	127	0	0	130	1	0	107	12	0	119	19	261
3:15PM	1	0	7	0	8	11	0	10	0	0	10	0	3	140	0	0	143	3	1	99	10	0	110	11	271
3:30PM	3	1	10	0	14	1	0	8	1	0	9	0	12	145	0	0	157	3	0	81	10	0	91	19	271
Total	18	3	33	0	54	19	0	23	2	0	25	0	22	514	0	0	536	10	2	414	52	0	468	61	1083
% Approach	33.3%	5.6%	61.1%	0%	-	-	0% 9	92.0%	8.0%	0%	-	-	4.1% 9	95.9%	0% ()%	-	-	0.4%	88.5%	11.1%	0%	-	-	-
% Total	1.7%	0.3%	3.0%	0%	5.0%	-	0%	2.1%	0.2%	0%	2.3%	-	2.0%	47.5%	0% ()% 4	19.5%	-	0.2%	38.2%	4.8%	0% 4	13.2%	-	-
PHF	0.571	-	0.750	- (0.681	-	-	-	-	-	-	-	0.477	0.883	-	-	0.854	-	-	0.820	0.625	-	0.793	-	0.968
Motorcycles	0	0	0	0	0	-	0	0	0	0	0	-	0	1	0	0	1	-	0	0	0	0	0	-	1
% Motorcycles	0%	0%	0%	0%	0%	-	0%	0%	0%	0%	0%	-	0%	0.2%	0% ()%	0.2%	-	0%	0%	0%	0%	0%	-	0.1%
Lights	16	0	33	0	49	-	0	0	0	0	0	-	20	505	0	0	525	-	0	406	48	0	454	-	1028
% Lights	88.9%	0%	100%	0% 9	0.7%	-	0%	0%	0%	0%	0%	-	90.9%	98.2%	0% ()% 9	97.9%	-	0% 9	98.1%	92.3%	0% 9	97.0%	-	94.9%
Single-Unit Trucks	0	0	0	0	0	-	0	0	0	0	0	-	1	5	0	0	6	-	0	1	2	0	3	-	9
% Single-Unit Trucks	0%	0%	0%	0%	0%	-	0%	0%	0%	0%	0%	-	4.5%	1.0%	0% ()%	1.1%	-	0%	0.2%	3.8%	0%	0.6%	-	0.8%
Articulated Trucks	0	0	0	0	0	-	0	0	0	0	0	-	0	0	0	0	0	-	0	0	0	0	0	-	0
% Articulated Trucks	0%	0%	0%	0%	0%	-	0%	0%	0%	0%	0%	-	0%	0%	0% ()%	0%	-	0%	0%	0%	0%	0%	-	0%
Buses	0	0	0	0	0	-	0	0	0	0	0	-	0	1	0	0	1	-	0	3	0	0	3	-	4
% Buses	0%	0%	0%	0%	0%	-	0%	0%	0%	0%	0%	-	0%	0.2%	0% ()%	0.2%	-	0%	0.7%	0%	0%	0.6%	-	0.4%
Bicycles on Road	2	3	0	0	5	-	0	23	2	0	25	-	1	2	0	0	3	-	2	4	2	0	8	-	41
% Bicycles on Road	11.1%	100%	0%	0%	9.3%	-	0%	100%	100%	0% :	100%	-	4.5%	0.4%	0% ()%	0.6%	-	100%	1.0%	3.8%	0%	1.7%	-	3.8%
Pedestrians	-	-	-	-	-	15	-	-	-	-	-	0	-	-	-	-	-	8	-	-	-	-	-	56	
% Pedestrians	-	-	-	-	- 7	78.9%	-	-	-	-	-	-	-	-	-	-	- 8	30.0%	-	-	-	-	- 9	91.8%	-
Bicycles on Crosswalk	-	-	-	-	-	4	-	-	-	-	-	0	-	-	-	-	-	2	-	-	-	-	-	5	
% Bicycles on Crosswalk	-	-	-	-	- 2	21.1%	-	-	-	-	-	-	-	-	-	-	- 3	20.0%	-	-	-	-	-	8.2%	-

^{*}Pedestrians and Bicycles on Crosswalk. L: Left, R: Right, T: Thru, U: U-Turn

Tue Oct 17, 2023

PM Peak (2:45 PM - 3:45 PM) - Overall Peak Hour All Classes (Motorcycles, Lights, Single-Unit Trucks, Articulated Trucks, Buses, Pedestrians, Bicycles on Road, Bicycles on Crosswalk) All Movements

ID: 1123744, Location: 48.4635, -123.320799, Site

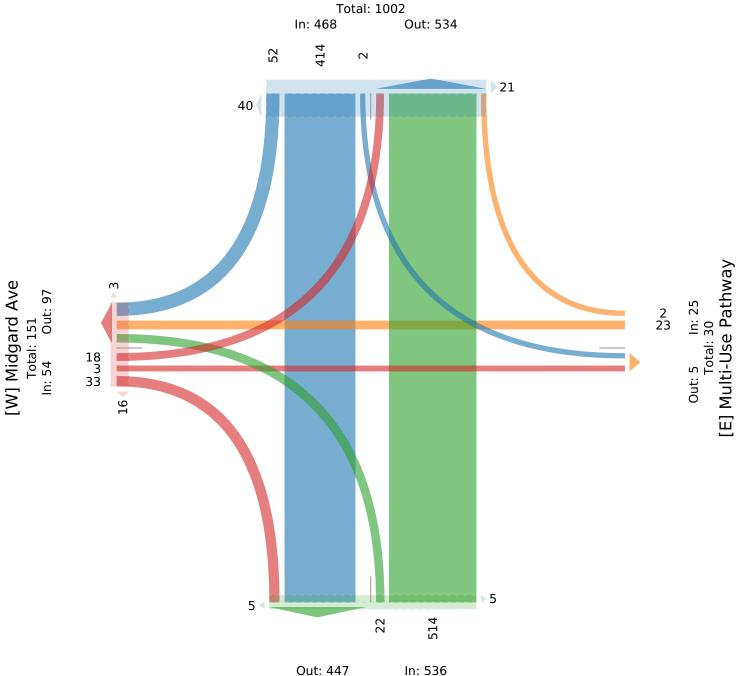
Code: TIN000145



McElhanney

Provided by: McElhanney Kamloops 710 Laval Crescent, Kamloops, BC, V2C5P3, CA

[N] Gordon Head Rd



In: 536 Total: 983

[S] Gordon Head Rd